BONANZA WEALTH MANAGEMENT RESEARCH



2nd May 2024 Action Construction Equipment – BUY

CMP	: Rs. 1,498
Target Price	e : Rs. 1,995
Upside	:~33%+
Stop Loss	: Rs. 1,341 (Closing basis)

Stock Data	
Market Cap (Rs. Crs)	17,839
Market Cap (\$ Mn)	2,137
Shares O/S (in Mn)	119
Avg. Volume (3 month)	6,46,469
52-Week Range (Rs.)	1,695 / 430

Share	holding	Pattern
Onarc	nonung	I attern

Promoters	66.76%
FIIs	9.35%
Institutions	2.21%
Others (incl. body corporate)	21.68%

Key Ratios	
Div Yield	0.07%
TTM PE	64.4x
ROE	18.8%
TTM EPS (Rs.)	23.3

Stock Performance						
Perform	ance (%) 1N	1	6M		1Yr
ABSOLU	JTE	7.7	,	100	2	268.3
NIFTY5	00	3.6	;	24.8	:	37.9
1200 1000 800 600 400 200				~~~~	مىر	للر
0 🗖	Jul-21 - Oct-21 -	Jan-22 - Apr-22 -	Jul-22 - Oct-22 -	Jan-23 - Apr-23 -	Jul-23 - Oct-23 -	Jan-24 -
	— A(CE Ltd.	-	NIF	TY500	

Investment Thesis

Contraire

- Action Construction Equipment Ltd. (ACE) is a market leader in the mobile tower cranes segment which caters to the infrastructure and manufacrturing sector with contribution from these user industries to mobile tower cranes segment of 55%/45% respectively. ACE sells pick n carry cranes, fixed tower cranes as well as mobile tower cranes under this segment. The prospective growth in the user industry as well as the leadership position of the company in this segment augurs well for ACE.
- ACE boasts a marquee clientele ranging from Adani, Reliance, KEC in construction, ACC, Ambuja in the manufacturing, NTPC in infrastructure as well as other clients from the agriculture segment.
- ACE has achieved milestones such as being the first company to manufacture fully electric cranes. ACE is also the first to do 180 tons capacity of fully indigenous crawler cranes and the first to manufacture aerial work platforms of 20-27m height with plans to foray into the 40-44m height aerial work requirement.
- ACE has received orders in the defence space to the tune of ~Rs. 700 crs. which will be executed in 2-3 years time. The orders are received from navy and the army for rough terrain cranes worth ~Rs. 25 crs., 8 tons forklifts for 60 nos., 60 tons special purpose truck mounted cranes, to name a few.
- Recently started the OEM business for backhoe loaders (white labelling) in the North American region and are expected to earn 10-15% growth in the topline from this segment.
- Management Guidance:
 - \circ Management has forecasted the FY24E-FY26E revenue growth of 26.7% with segmental growth for MT/CE at 30%/50%, respectively.
 - \circ $\,$ Foraying into the electric truck segment, awaiting CMVR approval.

Financials

• ACE has reported its highest ever Revenue/EBITDA/PAT/PATM at Rs. 776Crs./Rs. 126 Crs./ Rs.88 Crs./11.36% in Q3FY24. Quarterly YoY Revenue growth driven by increased volumes, better product mix and focus shift towards high margin product.

Particulars	FY21	FY22	FY23	FY24E	FY25E
Revenue* (Rs in Crs)	1227.15	1629.58	2159.68	2737.82	3458.69
EBITDA*(Rs in Crs)	118.98	151.44	220.92	372.54	565.94
Adj. PAT * (Rs in Crs)	79.79	105.00	172.98	281.09	431.65
Adj. EPS (Rs.) *	7.03	8.82	14.41	23.62	36.27
PEMultiple (x)	213.02	169.91	103.99	65.00	55.00
RoE (%)	16.52	16.44	20.68	23.43	26.47

- ACE reported robust segmental revenue growth of 43%/45% for Cranes/CE space, respectively.
- Additionally, ACE has reported a strong ROCE for 9MFY24 at 39.60% showcasing consistent growth since FY21.
- ACE has also reduced its Working capital days to 40 from 52 days in FY22 signalling robust efficiency in operations.
- ACE reported a significant expansion in the EBITDA margin by 388 bps due to focus on cost efficiencies, higher operating leverage and better product mix which has higher margin. The PBT/PAT margins expanded by 373 bps/380 bps, respectively.

Key Business Highlights

- Since 1995, Action Construction Equipment Ltd. (ACE) has been a leading manufacturer of construction and material handling equipment in India. Their product range includes cranes (mobile hydraulic and mobile tower), forklifts, road construction equipment (backhoe loaders, compactors, graders), and agricultural equipment (tractors, harvesters, rotavators, and more). The company went public with its initial public offering (IPO) in 2006.
- ACE's product portfolio includes Construction Equipments (CE) (14% Rev): Backhoe loaders, wheel loaders, soil compactors, tandem vibratory rollers, and motor graders tackle tough construction jobs efficiently. Material Handling (MHE) (8-10% Rev): Forklift trucks, warehousing equipment, and piling rigs ensure smooth operation in warehouses and for specialized lifting tasks. Mobile Tower Cranes (MTC) (70% Rev): Pick & Carry cranes, Lorry loaders, Self-erecting tower cranes, crawler cranes, and truck cranes provide powerful lifting solutions for diverse applications. Agriculture Equipment (AE) (6%-8% Rev): Tractors, track combines, wheel harvesters, and rotovators empower agricultural businesses to cultivate and harvest their crops effectively.
- ACE is a global leader in Pick & Carry Cranes, with a dominant presence in India and serving over 37 countries worldwide.
- New Product Launches:
 - A)India's First Fully Electric Mobile Crane
 - B) India's Largest Mobile Crane 180 Tons Crawler Crane
 - C) Aerial Work Platforms and Telehandlers.
 - D) 35 Tons 4X4 Next-Gen Crane.

Valuation

Given the robust government initiative for infrastructure with a capital outlay stepping up by 11.11% to Rs. 11.11 lakh crore would mean increased construction activity, further increasing the demand for cranes and other lifting equipments. This augurs well for ACE which is in a starkling position to gain from the prospective increase in demand from user industry. Adding to it the robust competitive advantage that ACE brings through leadership position in the crane segment with ~63% market share. ACE is currently trading at a PE of 66.6x signalling a premium from the industry PE which is evident from the advantageous position that ACE enjoys in the market.

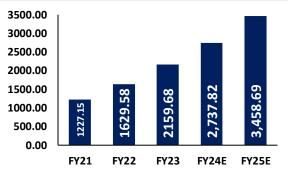
Therefore, in light of above, we ascribe a **BUY** rating for **ACE** with a **target price** of **Rs.1,995.00**, translating to an **upside** of **~33%**.

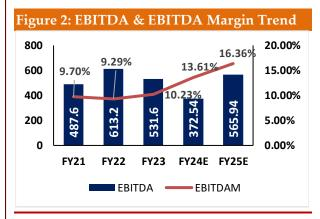
Risk & Concern

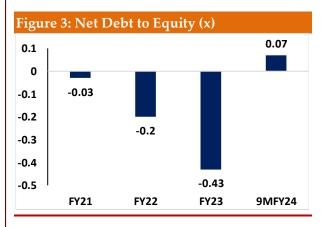
- Risks from commodity inflation can affect the prices of the raw materials, which in turn can affect ACE's margins.
- Geopolitical tension can create headwinds.

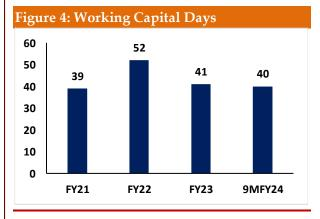
Graphs & Charts











Disclosure: M/s. Bonanza Portfolio Ltd here by declares that views expressed in this report accurately reflect view point with subject to companies/securities. M/s. Bonanza Portfolio Ltd has taken reasonable care to achieve and maintain independence and objectivity in making any recommendations. The Analysts engaged in preparation of this Report or his/her relative: - (a) do not have any financial interests in the subject company mentioned in this Report; (b) do not own 1% or more of the equity securities of the subject company mentioned in the report as of the last day of the month preceding the publication of the research report; (c) do not have any material conflict of interest at the time of publication of the Report. The Analysts engaged in preparation of this Report:- (a) have not received any compensation from the subject company in the past twelve months; (b) have not managed or co-managed public offering of securities for the subject company in the past twelve months; (c)have not received any compensation for investment banking or merchant banking or brokerage services from the subject company in the past twelve months; (d) have not received any compensation for investment banking or merchant banking or brokerage services other than investment banking or merchant banking or brokerage services any compensation or other benefits from the subject company or third party in connection with the Report; (f) has not served as an officer, director or employee of the subject company; (g) is not engaged in market making activity for the subject company.

M/s. Bonanza Portfolio Ltd is a registered Research Analyst under the regulation of SEBI, the year 2014. The Regn No. INH100001666 and research analyst engaged in preparing reports is qualified as per the regulation's provision.

Disclaimer: This research report has been published by M/s. Bonanza portfolio Ltd and is meant solely for use by the recipient and is not for circulation. This document is for information purposes only and information / opinions / views are not meant to serve as a professional investment guide for the readers. Reasonable care has been taken to ensure that information given at the time believed to be fair and correct and opinions based thereupon are reasonable, due to the nature of research it cannot be warranted or represented that it is accurate or complete and it should not be relied upon as such. If this report is inadvertently send or has reached to any individual, same may be ignored and brought to the attention of the sender. Preparation of this research report does not constitute a personal recommendation or take into account the particular investment objectives, financial situations, or needs of individual clients. Past performance is not a guide for future performance. This Report has been prepared on the basis of publicly available information, internally developed data and other sources believed by Bonanza portfolio Ltd to be reliable. This report should not be taken as the only base for any market transaction; however this data is representation of one of the support document among other market risk criterion. The market participant can have an idea of risk involved to use this information as the only source for any market related activity. The distribution of this report in definite jurisdictions may be restricted by law, and persons in whose custody this report comes, should observe, any such restrictions. The revelation of interest statements integrated in this analysis are provided exclusively to improve & enhance the transparency and should not be treated as endorsement of the views expressed in the analysis. The price and value of the investments referred to in this report and the income from them may go down as well as up. Bonanza portfolio Ltd or its directors, employees, affiliates or representatives do not assume any responsibility for, or warrant the accuracy, completeness, adequacy and reliability of such information / opinions / views. While due care has been taken to ensure that the disclosures and opinions given are fair and reasonable, none of the directors, employees, affiliates or representatives of M/s. Bonanza portfolio Ltd shall be liable. Research report may differ between M/s. Bonanza portfolio Ltd RAs and other companies on account of differences in, personal judgment and difference in time horizons for which recommendations are made. Research entity has not been engaged in market making activity for the subject company. Research analyst has not served as an officer, director or employee of the subject company. Research analyst have not received any compensation/benefits from the Subject Company or third party in connection with the research report.

M/s. Bonanza Portfolio Ltd at Bonanza House, Plot No. M-2, Cama Industrial Estate. Walbhat Road, Goregaon (E), Mumbai – 400063 Web site: <u>https://www.bonanzaonline.com</u>

Research Analyst Regn No. INH100001666

SEBI Regn. No.: INZ000212137

BSE /NSE/MCX : | CASH | DERIVATIVE | CURRENCY DERIVATIVE | COMMODITY SEGMENT |

| CDSL: | 120 33500 | NSDL: | IN 301477 | | PMS: INP 000000985 | AMFI: ARN -0186